

236 SERIES **BULB REPLACEMENT LED**



FEATURES

- Direct replacement for T1 3/4 Midget Flange SX6s
- Range of LED colour options
- · Range of voltage options
- Vac/dc Bi-Polar
- · Fit and Forget
- · Warm White version available

BENEFITS

- · Direct replacement for standard bulb fitting
- · No colour filter required
- · Manufactured with internal resistor
- Suitable for AC or DC & prevents wrong polarity installation
- · Outstanding reliability
- · Warm White LED may be used behind coloured lens as a true replacement for a filament lamp

Marl Part Number	LED Colour	Typical Voltage AC/DC Vopr	Typical Current DC lopr	Typical LED Luminous Intensity	Typical LED Wavelength λp	Operating Temp Topr *	Storage Temp Tstg
236-042-96	Red	6	12	65	645	-40 ~ +100	-40 ~ +100
236-043-96	Yellow	6	12	102	591	-40 ~ +100	-40 ~ +100
236-044-96	Green	6	14	512	520	-30 ~ +85	-40 ~ +100
236-045-96	Blue	6	13	159	465	-30 ~ +85	-40 ~ +100
236-046-96	Cool White	6	17	1148	See Below	-30 ~ +85	-40 ~ +100
236-038-96	Warm White	6	13	268	See Below	-30 ~ +85	-40 ~ +100
236-042-97	Red	12	11	63	645	-40 ~ +100	-40 ~ +100
236-043-97	Yellow	12	11	98	591	-40 ~ +100	-40 ~ +100
236-045-97	Blue	12	9	117	465	-30 ~ +85	-40 ~ +100
236-046-97	Cool White	12	10	675	See Below	-30 ~ +85	-40 ~ +100
236-038-97	Warm White	12	9	192	See Below	-30 ~ +85	-40 ~ +100
236-042-98	Red	24	10	60	645	-40 ~ +100	-40 ~ +100
236-043-98	Yellow	24	10	88	591	-40 ~ +100	-40 ~ +100
236-045-98	Blue	24	10	127	465	-30 ~ +85	-40 ~ +100
236-046-98	Cool White	24	11	743	See Below	-30 ~ +85	-40 ~ +100
236-038-98	Warm White	24	10	211	See Below	-30 ~ +85	-40 ~ +100
236-042-93	Red	28	8	45	645	-40 ~ +100	-40 ~ +100
236-040-93	Orange	28	8	72	610	-55 ~ +100	-55 ~ +100
236-043-93	Yellow	28	8	65	591	-40 ~ +100	-40 ~ +100
236-044-93	Green	28	8	320	520	-30 ~ +85	-40 ~ +100
236-045-93	Blue	28	8	106	465	-30 ~ +85	-40 ~ +100
236-046-93	Cool White	28	8	540	See Below	-30 ~ +85	-40 ~ +100
236-038-93	Warm White	28	8	172	See Below	-30 ~ +85	-40 ~ +100
236-042-94	Red	48	5	26	645	-40 ~ +100	-40 ~ +100
236-040-94	Orange	48	5	36	610	-55 ~ +100	-55 ~ +100
236-044-94	Green	48	5	192	520	-30 ~ +85	-40 ~ +100
236-045-94	Blue	48	5	64	465	-30 ~ +85	-40 ~ +100
236-046-94	Cool White	48	5	338	See Below	-30 ~ +85	-40 ~ +100
		Vac/dc	mA	mcd	nm	°C	°C

Typical Emission Colours Warm White LED					
Χ	0.4129	0.4390	0.4970	0.4588	
Υ	0.3725	0.4310	0.4466	0.3838	

Typical Emission Colours Cool White LED							
Χ	0.280	0.264	0.283	0.330	0.361	0.356	
Υ	0.248	0.267	0.305	0.360	0.385	0.351	

NOTES

Intensities (Iv) and colour shades of white (X-Y co-ordinates) may vary between LEDs within a batch. Additional LED Colours, Voltage Options and Reverse Polarity options available for semi-custom projects. Please contact our Sales Team. All LED components are supplied in anti-static packaging. * LED Characteristics stated at Ta=25°C. For operating temperature derating graphs, please refer to sheet 2.











236 SERIES BULB REPLACEMENT LED

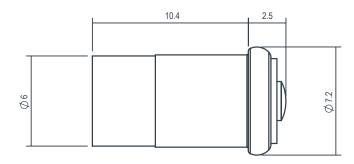
TECHNICAL DATA

Series	Lamp Base Style	Metric Equivalent	Max. Power Dissipation
236	T1 ¾ Midget Groove S5.7s	5	270
		mm	mW

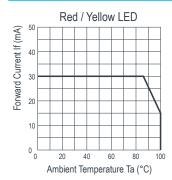
TECHNICAL DRAWING

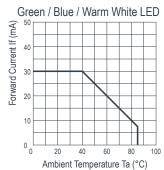
Weight (g): 5.2

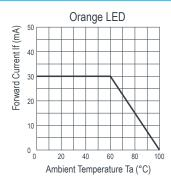
Dimensions in mm (typical). Not to scale. Colour dot on product denotes LED colour.

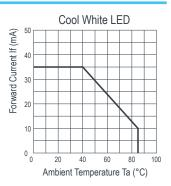


DE-RATING GRAPHS









DESIGN CONSIDERATIONS

Single-Chip LEDs

All devices feature water clear high intensity LEDs as standard. In devices where discrete LEDs are used, the single chip LED devices have been modified by the removal of the domed portion of the encapsulation (flat-topped) to provide even illumination of switches and annunciators. Non flat topped versions are also available.

Flat-topping does not apply to devices using surfacemounted device (SMD) LEDs.

Product Evaluation

Filament replacement LEDs have been specifically designed to meet the primary objective of providing improved reliability. As this product range is suitable for both new-build and retro-fit, (sometimes in very old systems), a wide range of illuminated push button switches and lamp holders can be encountered. Due to subjectivity, evaluation of the LED type is recommended, (samples of all standard models are available). Care should be taken to correctly simulate

operating ambient light conditions to ensure that the correct device has been selected to maximise viewing characteristics such as viewing angle, colour compatibility and on/ off contrast ratio.

Electro-Static Discharge (ESD)

Build up of electro-static discharge occurs in many situations involving people moving and handling products. The range of possible situations is very diverse but voltage levels as high as several thousand volts can and do arise in many individual situations. When an operator charged up to these levels handles a static sensitive device, there is a very probable likelihood that the device will be irreversibly damaged. It is essential that precautions are taken at all stages during manufacture and assembly of these products. Although LEDs were never considered to be static sensitive devices, changes in manufacturing technology and materials used to produce higher intensity products over a large range of the wavelength spectrum

have changed this. Marl has an approved system of ESD control from goods in, through production and into final packing and despatch. Marl recommend all users of LED based products follow the current BSI guidelines for protection of electronic devices from electrostatic phenomena.

Voltage, Current and Temperature

The forward voltage / current value of an LED is dependent upon the ambient temperature of the environment in which it is operated. Therefore, care must be taken to operate the LED at the correct voltage / current values, depending upon the ambient temperature.

Marl should be contacted if the device is to be operated outside the temperature range specified. Marl accept no liability for any product that is operated outside the stated voltage or temperature range.





